

#### THE RULES IN VIDEO



RN Ε Α TO PLAY IN MINUTES

# COMPONENTS

70 cards. 1 rulebook.



## GAME SETUP

Shuffle the cards into a deck, placed facedown. Choose the first player at random.

Back

## GAME OBIECTIVE

The player with the most points at the end of 3 rounds wins. Place your cards wisely in your playing area to earn points according to their number, color, and the symbols shown on them.

# GAME TURNS

A game consists of **3 rounds**, each of which is divided into **several turns** that continue until one of the players has **filled** their playing area. Each turn follows these 3 steps:

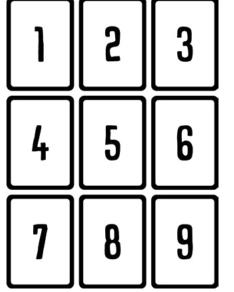
**1**. The first player **reveals** as many cards from the deck as there are players.

2. In turn order going clockwise, each player must take 1 of those cards and place it in their playing area following the placement rules (see below). The last player has no choice other than to take the last remaining card.

3. The turn is finished. The player who chose their card last starts the next turn. ▶ In a 2-player game, 4 cards are

revealed, and the players take turns (choosing a card and placing it) until the last card has been chosen. In other words, for each turn, each player plays twice.

CARD PLACEMENT RULES



Each player's playing area consists of 9 spaces. If possible, you must put the card in the space matching its number, but cards already in play may affect where and how you play the card. There are 3 possible scenarios:



Case 1. The player does not have a faceup card with this number. They must place their card faceup in the space indicated by its number. If this space is occupied by a facedown card, they must place their card on top of it.

Case 2. The player already has a faceup

card with this number. They must choose

which of the 2 cards to keep faceup; the other

is flipped over and placed underneath it. The

player ensures it is partially visible so that

1 1 1 1 h

their opponents can see it.



Important: A faceup card that covers a facedown card is "validated," and will earn the player points at the end of the round.

Case 3. The player already has a faceup card with this number and it is already validated. They must place their card facedown on any empty space, regardless of its number.

Note: This card cannot be placed under another card to validate it. It can be covered later with a card bearing the number of that space (see case 1), and that card will then be directly validated.



# END OF THE ROUND

The end of the round is triggered when, at the end of any turn (after all players have placed a card), a player has filled all 9 of their spaces, regardless of whether the cards are faceup or facedown. The points are then counted, and the score of each player is noted.

In a 2-player game, the round can also end when there are still 2 cards to

take. For example, at the beginning of the turn, player 1 takes a card, places it, and fills the last empty space in their playing area. They can play no more. However, player 2 must place another card so that they have both played the same number of times. After this player has placed their card, the round is over, even though there are still 2 cards left on the table.



Each player counts the number of points they have in their playing area.

#### Validated cards

Each validated card earns as many points as the number on it.

#### Symbols

A spiral C earns 1 point

Special cards earn 1 spiral **()** for each faceup card of the indicated color.

Note: All faceup cards are taken into account, whether they are validated or not.

## The player's largest color zone

A color zone is made up of at least 2 cards of the same color touching along a side. Diagonals do not count. Each card that is part of the player's largest zone earns:

- 2 points in round 1
- 3 points in round 2
- 4 points in round 3

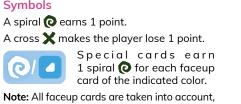
Note: All faceup cards are taken into account whether they are validated or not.




A multi-colored card has all the colors at the same time. This means that it counts for the player's color zone of course, but also for **all** their special cards as well.









round!

All the cards are shuffled to create a new deck. The last player to play starts the new round. END OF THE GAME



#### Example of Counting Score

Here is a player's playing area at the end of the 1<sup>st</sup> round:













Points for validated cards 1 + 5 + 7 + 8 = 21 points

#### Symbol points

- 10 spirals 🕡 on the cards + 5 spirals 🕡 for the special card  $(1 \times 5 \text{ blue cards}, \text{ including the})$ multi-colored one) - 4 crosses  $\mathbf{X}$  = 11 points
- Points for the largest color zone
- 4 connected blue cards (], 2, 3 and 4) x 2 points for round 1 = 8 points
- A total of **40 points** for this player's first

#### PREPARATION FOR THE NEXT ROUND

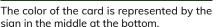
At the end of Round 3, the players add up their scores from the 3 rounds. The player with the most points wins the game! In case of a tie, victory is shared.

## NOTING YOUR SCORE

To keep track of your score, you can copy this score sheet or download our app BombyxScore:



## COLORADD





ColorADD is a universal, inclusive, and nondiscriminative language that enables the colorblind to identify colors. Used under license by Bombyx.



# CREDITS

Game designer: Johannes Goupy Artwork: Sylvain Trabut



